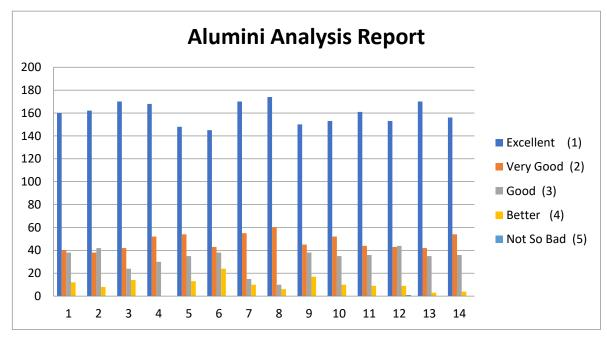
DR.R.K.Shanmugham College of Arts and Science Academic 2020-2021

Feedback Report Analysis and Action Taken Report

Alumini Feedback Analysis Report

Students Participation-240

					_	Not
S.No	Rate the following Question as	Excellent	Very	Good	Better	So
	instructed on the right side columns	(1)	Good (2)	(3)	(4)	Bad
						(5)
1	Syllabus Completion	150	40	38	12	0
2	Teacher Attitude/Performance	162	28	42	8	0
3	Study Material	160	42	24	14	0
4	Evaluation Process	168	42	30	0	0
5	Extension Activities	138	54	35	13	0
6	Lab Facility	145	33	38	24	0
7	The Cleanliness in Campus	160	55	15	10	0
8	Security Arrangements	174	50	10	6	0
9	Library & Internet Facility	140	45	38	17	0
10	Transport Facility	143	52	35	10	0
11	Sports Facility	151	44	36	9	0
12	First Aid	153	33	44	10	0
13	Water Facility	170	32	35	3	0
14	Toilet/Rest Room Facility	146	54	36	4	0



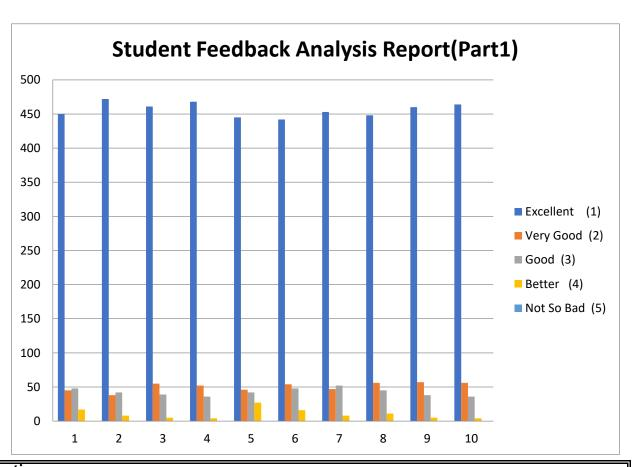
Suggestion:

Feedback was collected from the Alumni for the academic year 2020-2021.60%(in average) of the alumni felt excellent about the institution both in academic and infrastructure during their study Period.A very least number of alumni suggested to concentrate on Academic their suggest it would be taken into account and fullfil it in

Students Feedback Analysis Report(Part 1)

Students Participation-540

S.No	Rate the following Question as instructed on the right side columns	Excellent (1)	Very Good (2)	Good (3)	Better (4)	Not So Bad
1	Extension Activities	440	45	65	0	0
2	Lab Facility	472	28	50	0	0
3	The Cleanliness in Campus	451	55	44	0	0
4	Security Arrangements	468	42	40	0	0
5	Library & Internet Facility	435	46	69	0	0
6	Transport Facility	442	44	64	0	0
7	Sports Facility	443	47	60	0	0
8	First Aid	448	46	56	0	0
9	Water Facility	450	57	43	0	0
10	Toilet/Rest Room Facility	464	46	40	0	0



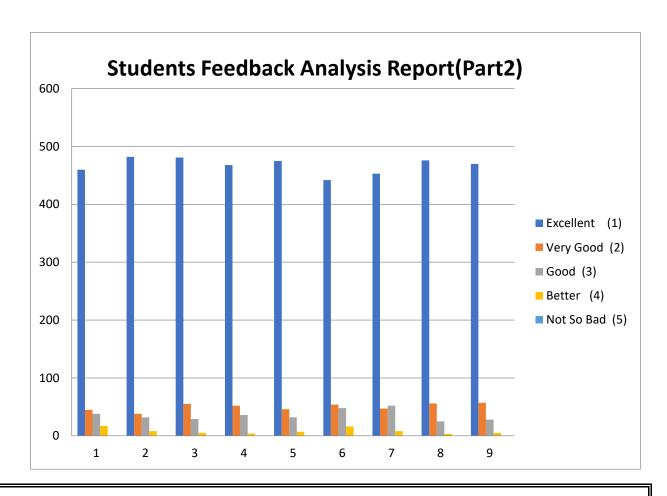
Suggestion:

Feedback was collected from the Students for the odd semester 2020-2021.80%(in average) of the students excellent and 20% of the students felt very good, good and better about the infrastructure facilities of the Institutions. Specifically maximum 4% of the students expect to develop library and internet facility. The institution will consider every suggestion from the Students

Students Feedback Analysis Report(Part 2)

Students Participation-540

S.No	Rate the following Question as instructed on the right side columns	Excellent (1)	Very Good (2)	Good (3)	Better (4)	Not So Bad
1	Teaching Method	460	35	55	0	0
2	Study Material	482	28	40	0	0
3	Syllabus Completion	481	45	34	0	0
4	Innovative Teaching	458	52	40	0	0
5	Clearing Doubts	465	46	39	0	0
6	Voice Modulation	442	44	64	0	0
7	Revision to Subjects	453	37	60	0	0
8	Friendly & Helpful	476	46	28	0	0
9	Assignment, Test & Seminar Evaluation	460	57	33	0	0

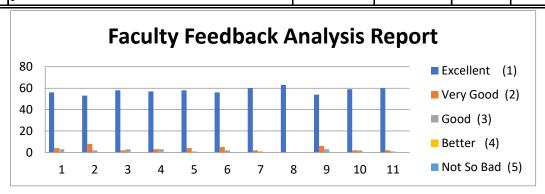


Feedback was collected from the Students for the odd semester 2020-2021. After analysis the report about the infrastructure, it was noticed that 82 %(in average) of the students experienced as excellent where as 18% of the students experienced as very good, good and better. As per the suggestions the teaching method and voice modulation should be improved by a few members

Faculty Feedback Analysis Report

Faculty Participation-62

S.No	Rate the following Question as instructed on the right side columns	Excellent (1)	Very Good (2)	Good (3)	Better (4)	Not So Bad (5)
1	Employability is given weightage in Curriculum design and development	56	3	3	0	0
2	Courses Content is Followed by the corresponding reference material	52	8	2	0	0
3	The College is able to capitive Meritorious Students	56	2	3	0	0
4	The Execution of class work is taking place as per schedule	56	3	3	0	0
5	Optimal Utilization of library resources is attainable	57	4	1	0	0
6	Infrastructural facilities such as faculty members room, class rooms, reading room and toilet are available	55	5	2	0	0
7	The Faculty are encouraged to carry out research activities	59	2	1	0	0
8	The Merit of faculty members recognized	62	0	0	0	0
9	The IQAC function regularly to promote the quality of the Institution	53	6	3	0	0
10	The Administration is teacher friendly	58	2	2	0	0
11	I have a freedom to adopt new technique/strategies of teaching/Seminar presentaion	59	2	1	0	0



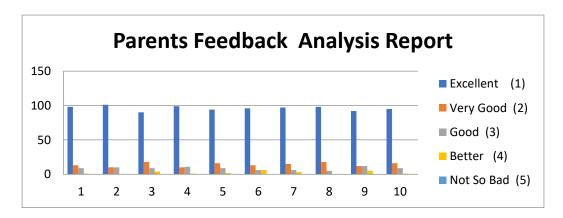
Suggestion

Feedback was collected from the faculty members for the academic year 2020-2021.85% (in average) of the faculty members comment excellent on employability , work Execution, infrastructure, recognition, relationship etc. There are only 15% members had experienced different feel like very good and good. As per the Suggestions of the faculty members the Institutions would like to satisfy everyone in each field

Parents Feedback Analysis Report

Parents Participation:121

S.No	Rate the following Question as instructed on the right side columns	Excellent (1)	Very Good (2)	Good (3)	Better (4)	Not So Bad (5)
1	Getting admission in this institution for my ward is a matter of pride for me	98	13	10	0	0
2	The atmosphere in the institution is conductive for learning	101	10	10	0	0
3	Employability is given focus in the Curriculum design	90	18	13	0	0
4	Extra special courses offered for advanced learners	99	10	12	0	0
5	Effort taken for slow learner are good	94	16	11	0	0
6	Additional Skills are imparted through value added courses	96	13	12	0	0
7	Personal Counseling through centre of mind is effective	97	15	9	0	0
8	Website is very information and regularly updated	98	18	5	0	0
9	Facilities available in the hostel and transport are good	92	12	12	5	0
10	The Canteen facility is adequate	95	16	9	1	0

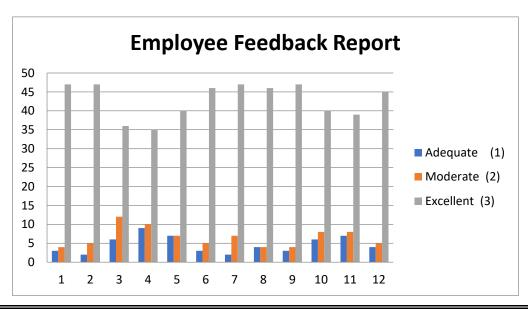


Suggestion

The feesback was collected from the parents during the academic year 2020-2021. It is noted that 82% of the parents feel excellent in getting admissions as a matter pride, 83.09% feel excellent in the atmosphere of the institution. A few parents suggested to focus on job opportunity and value added courses. Though the institution offers these facilities it would consider still

Employer Feedback Analysis Report Employer Participation:54

	yel recuback Allarysis Report	Lilipioyer i	<u> </u>	
S.No	Rate the following Question as instructed on the right side columns	Adequate (1)	Moderate (2)	Excelle nt (3)
1	Communication Skills	3	4	47
2	Honesty	2	5	47
3	Technical Competency	6	12	36
4	Leadership/Management Skills	9	10	35
5	Work Ethic	7	7	40
6	Flexibility	3	5	46
7	Determination and Persistence	2	7	47
8	Ability to Work in harmony with Co- Workers	4	4	46
9	Eager and Willing to add their Knowledge base and Skills	3	4	47
10	Analytical and Problemsolving skills	6	8	40
11	Loyality	7	8	39
12	Think Independently	4	5	45



Suggestion

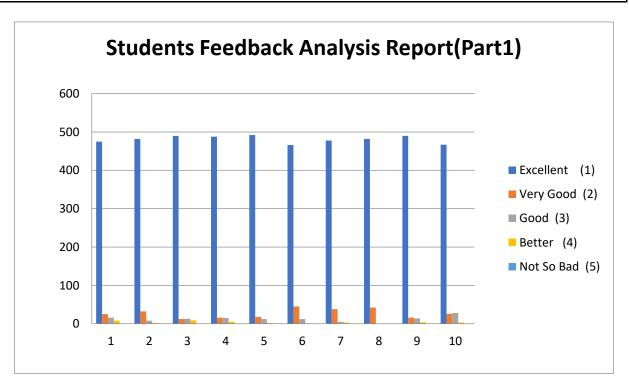
Feedback was collected from the employer for the Academic Year 2020-2021 out of the responses from the Employers it was noticed that the employers felt excellent about their employees(faculty members) in various aspect like communication, work, ethic, loyalty etc.. The Employer also suggested to improve the technical competency & Leadership like Qualities. This Suggestion would be considered and special care will be taken for the faculty development

Academic 2020-2021 Even Semester

Students Feedback Analysis Report(Part 1)

Students Participation-514

S.No	Rate the following Question as instructed on the right side columns	Excellent (1)	Very Good (2)	Good (3)	Better (4)	Not So Bad (5)
1	Extension Activities	465	25	24	0	0
2	Lab Facility	482	22	10	0	0
3	The Cleanliness in Campus	480	12	22	0	0
4	Security Arrangements	488	6	20	0	0
5	Library & Internet Facility	482	18	14	0	0
6	Transport Facility	466	35	13	0	0
7	Sports Facility	468	38	8	0	0
8	First Aid	482	32	0	0	0
9	Water Facility	480	16	18	0	0
10	Toilet/Rest Room Facility	467	16	31	0	0

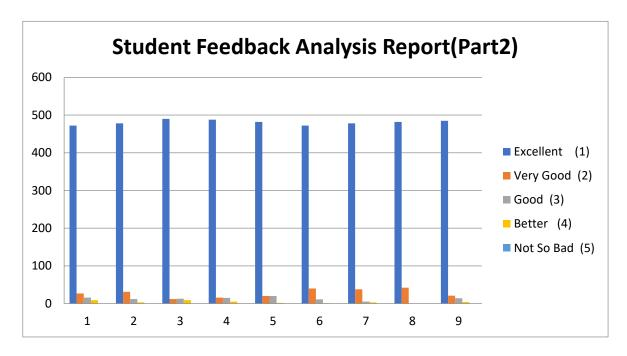


Suggestion

Feedback was collected from the Students for the odd semester 2020-2021.80%(in average) of the students excellent and 20% of the students felt very good, good and better about the infrastructure facilities of the Institutions. Specifically maximum 4% of the students expect to develop library and internet facility. The institution will consider every suggestion from the Students

Students Feedback Analysis Report(Part 2)

S.No	Rate the following Question as instructed on the right side columns	Excellent (1)	Very Good (2)	Good (3)	Better (4)	Not So Bad (5)
1	Teaching Method	462	27	25	0	0
2	Study Material	478	21	15	0	0
3	Syllabus Completion	480	12	22	0	0
4	Innovative Teaching	488	6	20	0	0
5	Clearing Doubts	472	20	22	0	0
6	Voice Modulation	472	30	12	0	0
7	Revision to Subjects	478	28	8	0	0
8	Friendly & Helpful	482	32	0	0	0
9	Assignment,Test & Seminar Evaluation	475	21	18	0	0



Suggestion

Feedback was collected from the Students for the odd semester 2020-2021. After analysis the report about the infrastructure, it was noticed that 82 %(in average) of the students experienced as excellent where as 18% of the students experienced as very good, good and better. As per the suggestions the teaching method and voice modulation should be improved by a few members